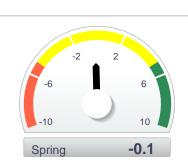


Spring 2017

27 Days Till Start of Spring 2017

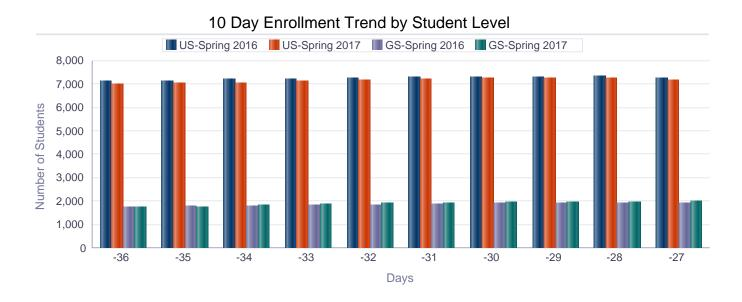
Current University Enrollment

Term Last Year Current Year Difference Spring 9,173 9,160 -13 -0.1%



Current Enrollment by Student Level

Student Level	Last Year	Current Year	Number Difference	Percent Difference
Undergraduate	7,233	7,161	-72	-1.0%
Graduate	1,941	1,999	58	3.0%

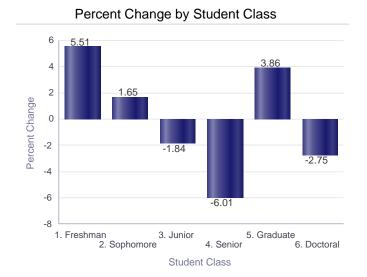




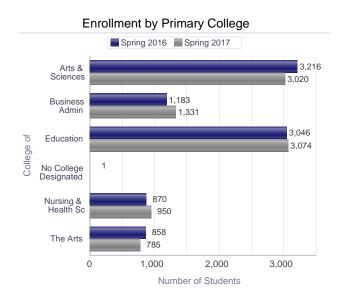
27 Days Till Start of Spring 2017

Current Enrollment by Student Class

Student Class	Last Year	Current Year	Number Difference	Percent Difference
1. Freshman	1,470	1,551	81	5.5%
2. Sophomore	1,574	1,600	26	1.7%
3. Junior	1,743	1,711	-32	-1.8%
4. Senior	2,446	2,299	-147	-6.0%
5. Graduate	1,686	1,751	65	3.9%
6. Doctoral	255	248	-7	-2.7%



Current Enrollment by Primary College



College of			Number Difference	Percent Difference
Arts & Sciences	3,216	3,020	-196	-6.1%
Business Admin	1,183	1,331	148	12.5%
Education	3,046	3,074	28	0.9%
Nursing & Health Sc	870	950	80	9.2%
The Arts	858	785	-73	-8.5%



27 Days Till Start of Spring 2017

Current Enrollment by College, Student Level, and Primary Major

College of	Level	Major Code	Major	Last Year	Current Year	Number Difference	Percent Difference
Arts & Sciences	US	MAA	Applied Mathematics	14	18	4	28.6%
Arts & Sciences	US	AAA	Associate of Arts	15	6	-9	-60.0%
Arts & Sciences	US	AST	Astronomy	17	15	-2	-11.8%
Arts & Sciences	US	вю	Biology	546	524	-22	-4.0%
Arts & Sciences	GS	вю	Biology	11	13	2	18.2%
Arts & Sciences	US	СНМ	Chemistry	129	108	-21	-16.3%
Arts & Sciences	US	CIS	Computer Information Systems	87	97	10	11.5%
Arts & Sciences	US	cs	Computer Science	139	147	8	5.8%
Arts & Sciences	US	CRM	Criminal Justice	272	235	-37	-13.6%
Arts & Sciences	GS	CRM	Criminal Justice	11	8	-3	-27.3%
Arts & Sciences	US	CRMO	Criminal Justice - Online	79	77	-2	-2.5%
Arts & Sciences	US	EGS	Engineering Studies (2 yr)	167	145	-22	-13.2%
Arts & Sciences	US	ENG	English	113	103	-10	-8.8%
Arts & Sciences	GS	ENG	English	21	9	-12	-57.1%
Arts & Sciences	GS	ESLA	English Studies Lang Art Tchrs	6	11	5	83.3%
Arts & Sciences	US	EVS	Environmental Geosciences	39	43	4	10.3%
Arts & Sciences	US	FR	French	9	9	0	0.0%
Arts & Sciences	US	HIS	History	87	84	-3	-3.4%
Arts & Sciences	GS	HIS	History	4	1	-3	-75.0%
Arts & Sciences	US	INDS	Interdisciplinary Studies	109	96	-13	-11.9%
Arts & Sciences	US	sss	Learning Support	45	29	-16	-35.6%
Arts & Sciences	US	LA	Legal Assistant Studies	26	19	-7	-26.9%
Arts & Sciences	US	LAO	Legal Assistant Studies-Online	1	5	4	400.0%
Arts & Sciences	US	MAT	Mathematics	43	46	3	7.0%
Arts & Sciences	US	мсо	Mathematics-Computr Sci Option	1	0	-1	-100.0%
Arts & Sciences	US	ORGL	Organizational Leadership	203	216	13	6.4%



27 Days Till Start of Spring 2017

College of	Level	Major Code	Major	Last Year	Current Year	Number Difference	Percent Difference
Arts & Sciences	US	PHRS	Philosophy & Religious Studies	21	14	-7	-33.3%
Arts & Sciences	US	PHY	Physics	15	13	-2	-13.3%
Arts & Sciences	US	POS	Political Science	118	109	-9	-7.6%
Arts & Sciences	US	EGR	Pre-Engineering	0	1	1	
Arts & Sciences	GS	PA	Public Administration	146	149	3	2.1%
Arts & Sciences	GS	socg	Sociology	10	9	-1	-10.0%
Arts & Sciences	US	soc	Sociology & Anthropology	166	134	-32	-19.3%
Arts & Sciences	US	SPA	Spanish	41	33	-8	-19.5%
Arts & Sciences	US	ССТ	Transient	11	28	17	154.5%
Arts & Sciences	US	LAS	Undecided	494	466	-28	-5.7%
Business Admin	US	ACC	Accounting	80	207	127	158.8%
Business Admin	GS	ACC	Accounting	27	22	-5	-18.5%
Business Admin	US	BAAC	BBA-Accounting	113	0	-113	-100.0%
Business Admin	US	BAEC	BBA-Economics	25	0	-25	-100.0%
Business Admin	US	BAFI	BBA-Finance	48	1	-47	-97.9%
Business Admin	US	ВАНС	BBA-Healthcare Administration	81	0	-81	-100.0%
Business Admin	US	BAIB	BBA-International Business	54	0	-54	-100.0%
Business Admin	US	BAMG	BBA-Management	122	1	-121	-99.2%
Business Admin	US	BAMK	BBA-Marketing	132	1	-131	-99.2%
Business Admin	US	ВА	Business Administration	221	174	-47	-21.3%
Business Admin	US	ECO	Economics	7	34	27	385.7%
Business Admin	US	FIN	Finance	33	95	62	187.9%
Business Admin	US	HCAD	Healthcare Administration	30	124	94	313.3%
Business Admin	US	IB	International Business	28	74	46	164.3%
Business Admin	US	MGT	Management	68	253	185	272.1%
Business Admin	US	MGTO	Management - Online	0	84	84	
Business Admin	US	MKT	Marketing	53	202	149	281.1%
Business Admin	GS	МВА	Master Business Administration	61	59	-2	-3.3%
Education	GS	ACE	Adult & Career Education	50	52	2	4.0%



27 Days Till Start of Spring 2017

College of	Level	Major Code	Major	Last Year	Current Year	Number Difference	Percent Difference
Education	GS	AC	Adult and Career Education	14	14	0	0.0%
Education	US	ASLX	Amer Sign Lang/Engl Interp-Coe	33	42	9	27.3%
Education	US	ASL	Amer Sign Lang/English Interp	42	46	4	9.5%
Education	GS	BE	Business Education-Grades 6-12	1	0	-1	-100.0%
Education	GS	SLPD	Clinical Doctorate in SLP	8	8	0	0.0%
Education	GS	COCP	Coaching Pedagogy in Phys Educ	10	14	4	40.0%
Education	GS	COMD	Communication Disorders	112	114	2	1.8%
Education	US	сомх	Communication Disorders	98	89	-9	-9.2%
Education	US	COMD	Communication Disorders	109	105	-4	-3.7%
Education	GS	CIAT	Curr&Inst Accomplished Teachin	119	126	7	5.9%
Education	GS	C&I	Curriculum and Instruction	52	59	7	13.5%
Education	US	ECEX	Early Childhd Educ-Coe	137	181	44	32.1%
Education	GS	ECE	Early Childhood Education	85	109	24	28.2%
Education	US	ECE	Early Childhood Education	77	84	7	9.1%
Education	GS	EL	Educational Leadership	1	1	0	0.0%
Education	GS	EDL	Educational Leadership	255	272	17	6.7%
Education	GS	ENG	English	2	0	-2	-100.0%
Education	GS	GIFT	Gifted Endorsement	1	4	3	300.0%
Education	GS	PE	Health/Physical Edu-Gr PreK-12	10	5	-5	-50.0%
Education	US	PE	Health/Physical Edu-Gr PreK-12	23	18	-5	-21.7%
Education	US	HCP	Human Capital Performance	7	4	-3	-42.9%
Education	US	НСРО	Human Capital Performnc-Online	17	17	0	0.0%
Education	GS	IT	Instructional Technology	116	122	6	5.2%
Education	GS	LDR	Leadership	103	95	-8	-7.8%
Education	GS	LIS	Library & Information Science	187	203	16	8.6%
Education	GS	MFT	Marriage/Family Therapy	59	65	6	10.2%
Education	GS	MGMS	Middle Grades Educ Math/Scienc	30	27	-3	-10.0%
Education	US	MGEX	Middle Grades Educ-Coe	105	96	-9	-8.6%
Education	US	MGE	Middle Grades Educ-Grades 4-8	70	50	-20	-28.6%



27 Days Till Start of Spring 2017

College of	Level	Major Code	Major	Last Year	Current Year	Number Difference	Percent Difference
Education	GS	MID	Middle Grades Education	6	2	-4	-66.7%
Education	US	ОАТО	Office Admin & Tech-online	12	12	0	0.0%
Education	US	OATX	Office Admin & Tech-online Coe	56	64	8	14.3%
Education	US	OAT	Office Adminstrtion & Technolo	64	45	-19	-29.7%
Education	GS	OLT	On-line Teaching Certificate	3	0	-3	-100.0%
Education	US	PEX	Physical Education-Coe	25	32	7	28.0%
Education	US	PSY	Psychology	278	257	-21	-7.6%
Education	GS	PSY	Psychology	48	43	-5	-10.4%
Education	US	PSYX	Psychology-Coe	176	178	2	1.1%
Education	GS	sco	School Counseling	37	55	18	48.6%
Education	GS	SED	Secondary Education	4	4	0	0.0%
Education	GS	SCD	Secondary Education	22	18	-4	-18.2%
Education	GS	SWK	Social Work	103	104	1	1.0%
Education	US	SPD	Special Education	10	8	-2	-20.0%
Education	US	SPE	Special Education	48	53	5	10.4%
Education	GS	SPE	Special Education	43	51	8	18.6%
Education	GS	SPD	Special Education	9	14	5	55.6%
Education	US	SPDX	Special Education-Coe	11	7	-4	-36.4%
Education	US	SPEX	Special Education-Coe	38	9	-29	-76.3%
Education	GS	TL	Teacher Leadership	90	72	-18	-20.0%
Education	US	WED	Workforce Educ & Development	30	24	-6	-20.0%
No College Designated	GS	LIS	Library & Information Science	1	0	-1	-100.0%
Nursing & Health Sc	US	ANUR	Accel Pre-Nursing	0	30	30	
Nursing & Health Sc	US	AT	Athletic Training	30	17	-13	-43.3%
Nursing & Health Sc	US	EP	Exercise Physiology	64	58	-6	-9.4%
Nursing & Health Sc	US	NUR	Nursing	154	176	22	14.3%
Nursing & Health Sc	GS	MNUR	Nursing	38	38	0	0.0%
Nursing & Health Sc	US	PAT	Pre-Athletic Training	50	61	11	22.0%



27 Days Till Start of Spring 2017

College of	Level	Major Code	Major	Last Year	Current Year	Number Difference	Percent Difference
Nursing & Health Sc	US	PEP	Pre-Exercise Physiology	115	127	12	10.4%
Nursing & Health Sc	US	PNUR	Pre-Nursing	348	369	21	6.0%
Nursing & Health Sc	US	PNRN	Pre-RN-Nursing	0	4	4	
Nursing & Health Sc	US	NRN	RN-Nursing	1	0	-1	-100.0%
Nursing & Health Sc	US	DHG	WGTC-Dental Hygiene (AAS)	70	70	0	0.0%
The Arts	US	ART	Art	112	101	-11	-9.8%
The Arts	US	ARE	Art Education-Grades PreK-12	16	17	1	6.2%
The Arts	GS	СОМ	Communication	13	12	-1	-7.7%
The Arts	US	СОММ	Communication	186	172	-14	-7.5%
The Arts	US	DANC	Dance	29	24	-5	-17.2%
The Arts	US	ID	Interior Design	43	53	10	23.3%
The Arts	US	MAS	Mass Media	268	237	-31	-11.6%
The Arts	US	MUS	Music	71	80	9	12.7%
The Arts	US	MUE	Music Education-Grades PreK-12	17	1	-16	-94.1%
The Arts	GS	MUE	Music Education-Grades PreK-12	4	3	-1	-25.0%
The Arts	US	MUP	Music Performance	23	12	-11	-47.8%
The Arts	GS	MUP	Music Performance	8	12	4	50.0%
The Arts	US	SPC	Speech Communication	0	2	2	
The Arts	US	THA	Theatre Arts	68	59	-9	-13.2%

Note: Red cells indicate a percent change of less than -5.00%, yellow cells indicate percent change between -5.00% and 5.00%, green cells indicate percent change of greater than 5.00%, and medium grey indicate no percent change available.

Page 7 of 7